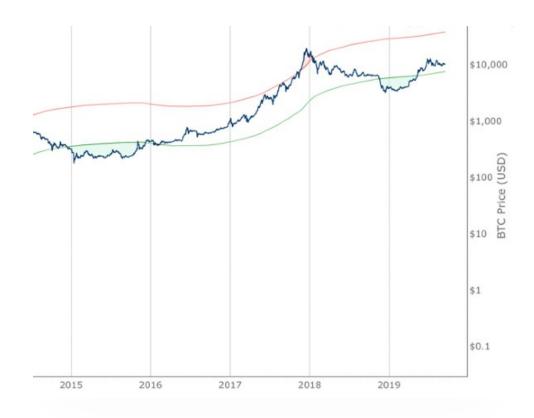
We passionately believe that everyone should have equal access to high-quality Bitcoin data.

Unlike many other sites, we provide all Bitcoin charts for free with full on-chain history, plus key information so you understand how they actually work.

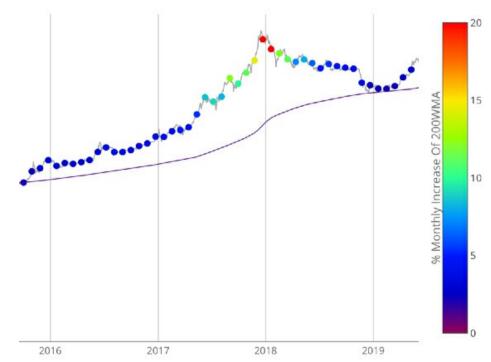
Want to get an extra edge on your Bitcoin investing? Sign up HERE to get Instant Alerts for charts, newsletters, and real-time chart tools for a fraction of the standard industry price.

# **Market Cycle Charts**



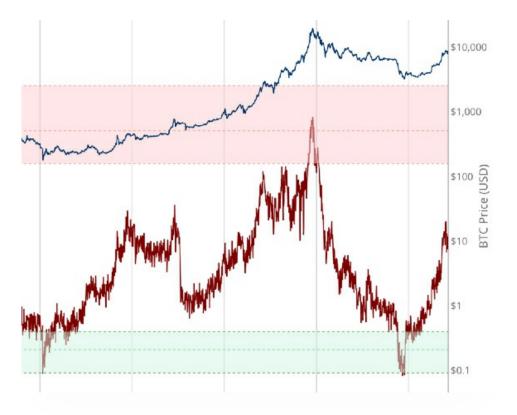
### **Bitcoin Investor Tool: 2-Year MA Multiplier**

Long timeframe investor tool to identify under/oversold price periods



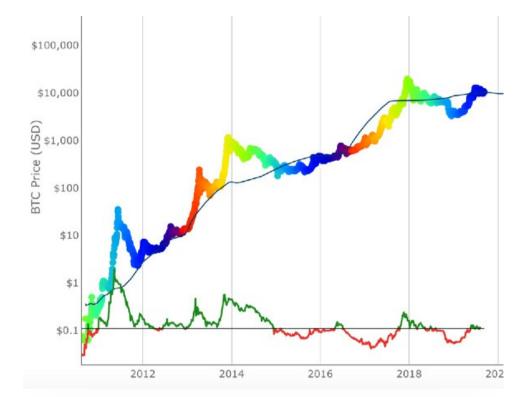
200 Week Moving Average Heatmap

A simple heatmap system based on movements of the 200 week moving average.



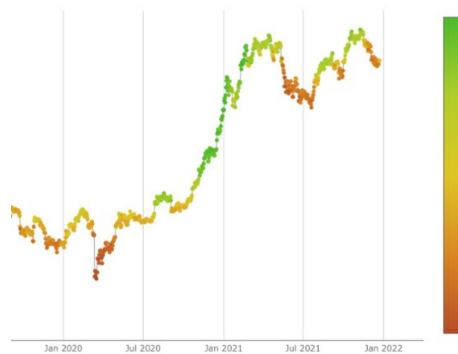
#### **The Puell Multiple**

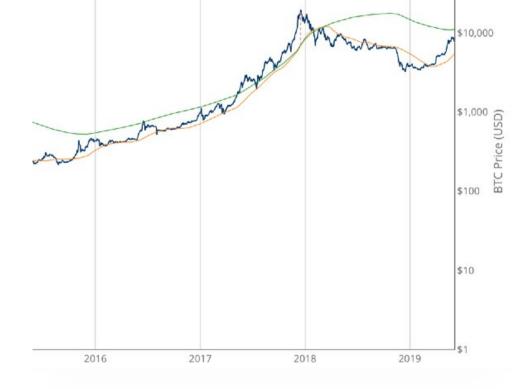
Relationship between daily bitcoin issuance and price.



### **Stock-to-Flow Model**

Ratio of bitcoins in circulation relative to the amount of bitcoins annually mined, and this ratio's relationship with price



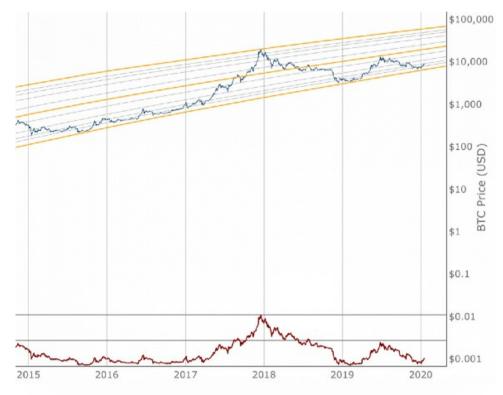


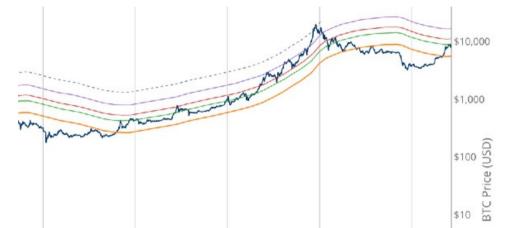
**Fear And Greed Index** 

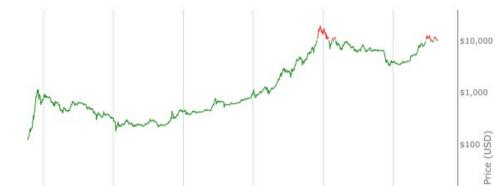
Market sentiment tool gauging investor fear and greed over time.

**Pi Cycle Top Indicator** 

Moving average and moving average multiples to pick market cycle highs to within 3 days.











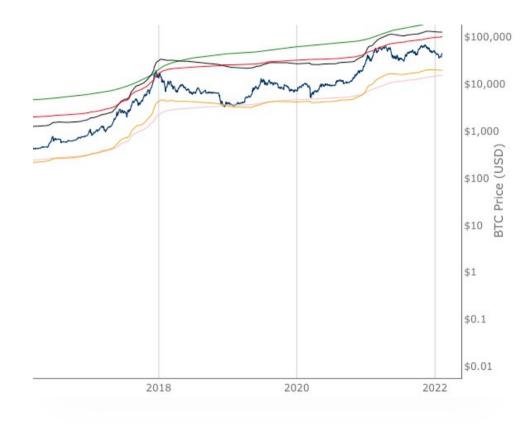
Uses Bitcoin's growth adoption curve and market cycles to identify both intracycle and full-cycle price highs.



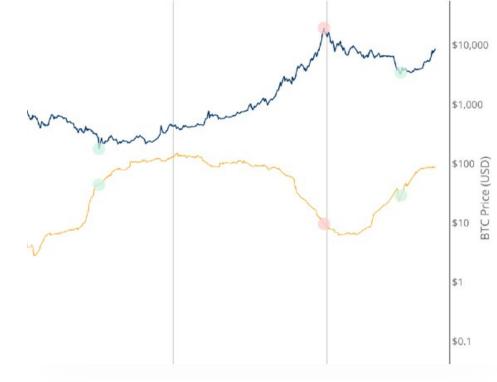
**Bitcoin Logarithmic Growth Curves** 

Bitcoin logarithmic growth curves

## **On-Chain Charts**



**Price Forecast Tools** Top Cap, Terminal Price, Delta Top, CVDD, **Balanced Price** 



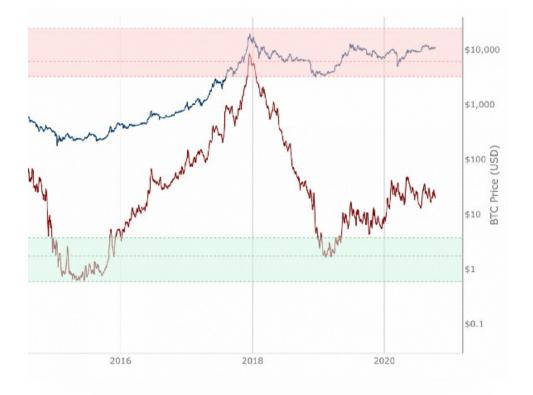
2016 2017 2018 2015 2019

**1Y+ HODL Wave** 

View of the percentage of coins HODL'd on the blockchain for over 1 year.



Pulls apart differences between Market Value and Realised Value to identify market cycle highs and lows.



**RHODL Ratio** 

On Chain Indicator using Realized HODL Ratio's to identify cycle high price tops.



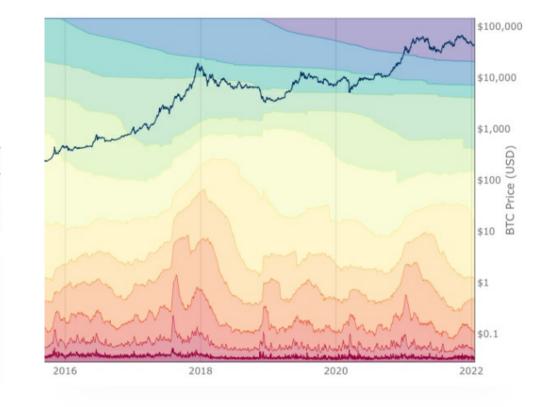
**Net Unrealized Profit/Loss (NUPL)** 

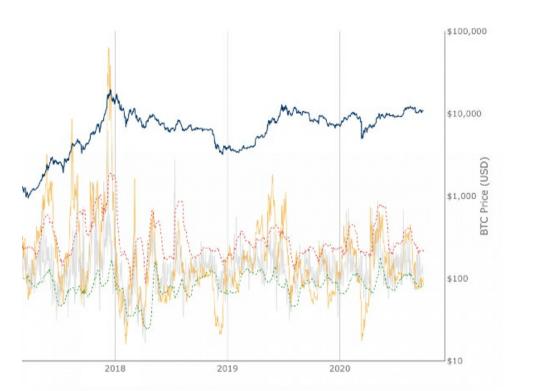
\$10,000,000 \$1,000,000 \$100,000 \$10,000 \$100 \$10 \$0.1 \$0.01 \$0.001 2015 2016 2017 2018 2019 2020

On-chain indicator for investor sentiment market stages

**Reserve Risk** 

Long term Bitcoin investor confidence relative to Bitcoin price.

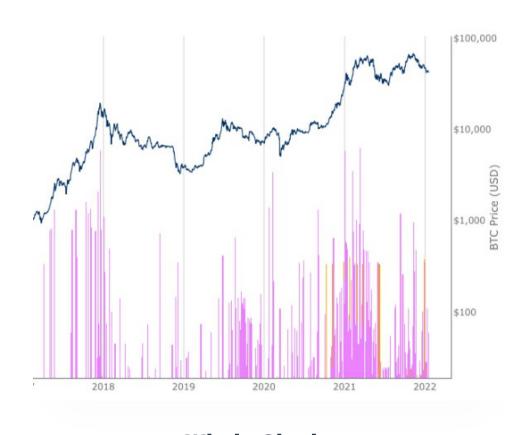






### **AASI (Active Address Sentiment Indicator**)

Comparing change in price with change in number of addresses to determine if Bitcoin is over/undervalued in the short term.

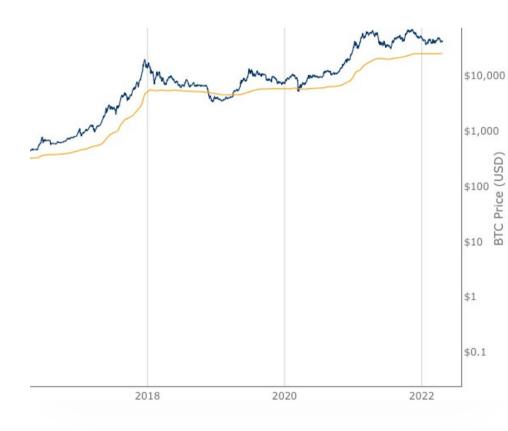


## **Advanced NVT Signal**

This adaptation of NVT Signal adds standard deviation bands to identify when Bitcoin is overbought or oversold.

**HODL Waves** 

Percentage of bitcoins that have last moved on-chain within specific time frames.

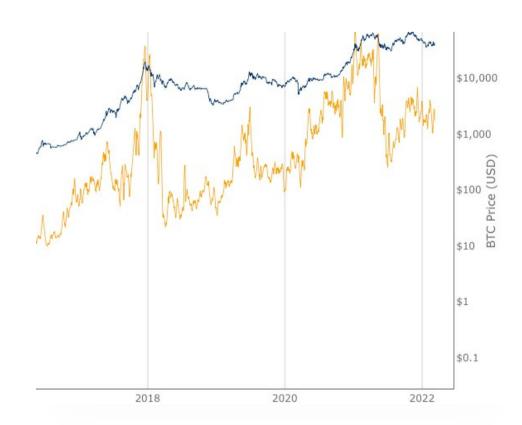


Whale Shadows Onchain tracking of old coins moving again in large amounts.

**Realized Price** 

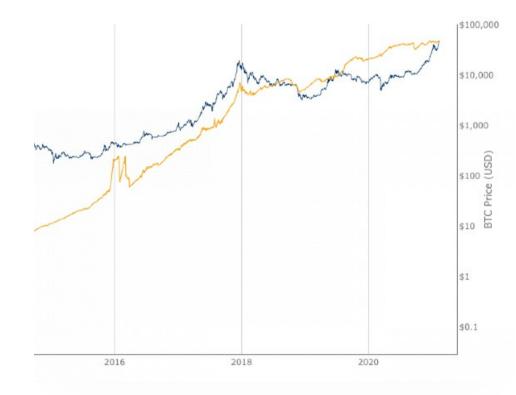
The aggregate cost-basis of all bitcoin.

# **Address Balance Charts**



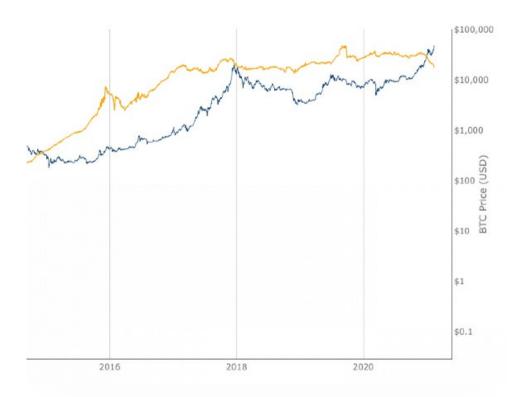
**Bitcoin Active Addresses** 

The number of Bitcoin Active Addresses.



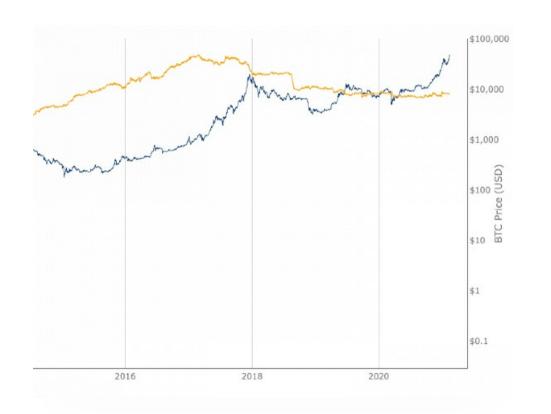
**Bitcoin Wallet Sizes: > 1 BTC** 

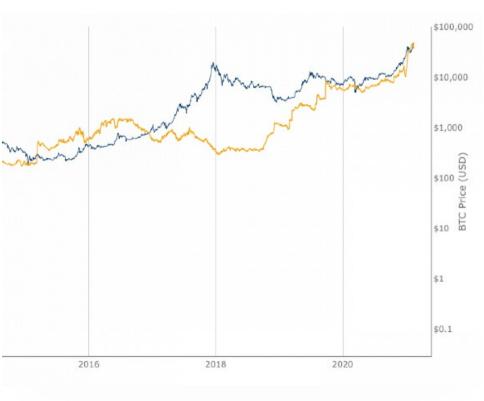
Live chart showing the number of unique addresses holding at least 1BTC.



### **Bitcoin Wallet Sizes: > 10 BTC**

Live chart showing the number of unique addresses holding at least 10BTC.





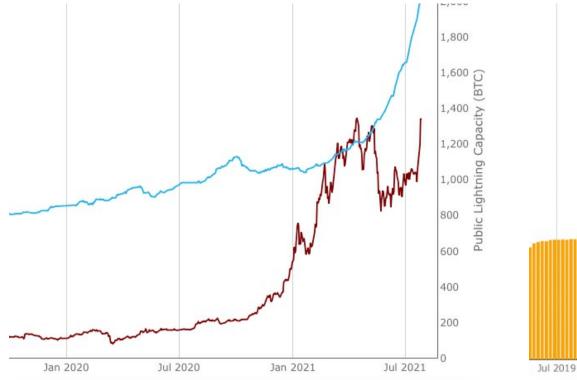
**Bitcoin Wallet Sizes: > 100 BTC** 

Live chart showing the number of unique addresses holding at least 100BTC.

**Bitcoin Wallet Sizes: > 1,000 BTC** 

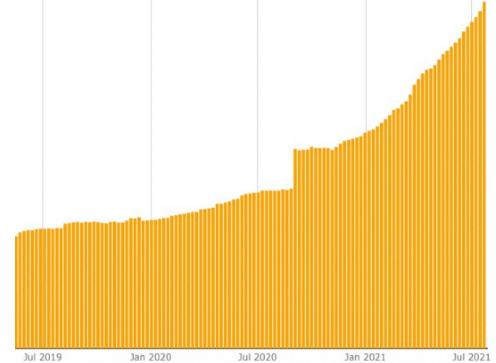
Live chart showing the number of unique addresses holding at least 1,000BTC.

## **Lightning Network Charts**



**Bitcoin Lightning Capacity** 

Cumulative capacity held by all nodes on the Lightning Network.



**Bitcoin Lightning Nodes** 

Total number of Bitcoin Lightning nodes.

Please note, the indicators above are experimental. There is no guarantee certain rules within each model will continue to apply as Bitcoin progresses along its adoption journey. Any information on this site is not to be considered financial advice. Please review the Disclaimer section for more information. Please review the **Disclaimer section** for more information.

## **Become A Look Into Bitcoin Subscriber**

- Receive indicator alerts
- Monthly newsletter
- Access to private Tradingview indicator scripts

